

EZ Slide 3501C

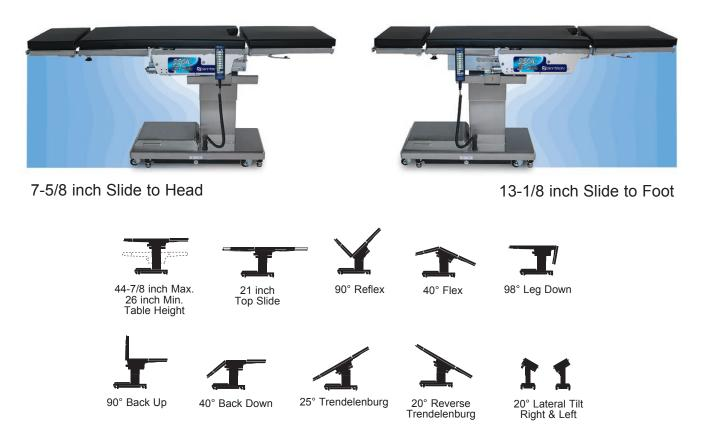


From the Leader in Top Slide Surgical Tables

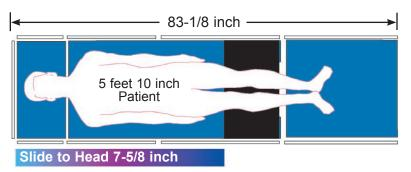
On Demand Top Slide at the Touch of a Button!

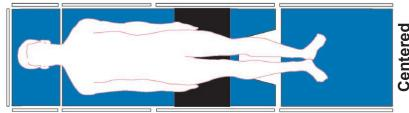


The EZ Slide 3501C Top Slide surgical table is designed to meet O.R. suite demands of the 21st Century, including an impressive range of full body imaging and articulating table functions as required for C-arm imaging, without multiple accessories or having to reposition the patient. One touch of a button does it all!



EZ Slide 3501C Imaging Versatility



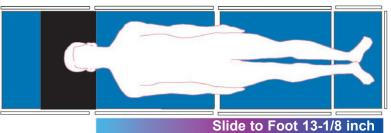


Upper Body Imaging Coverage

- · Pacemaker Insertions
- · Hickman Catheters
- Broviac Insertions
- Shunts
- · IVC Filters
- · Lung Biopsies
- Cholangiography
- · Cardiovascular
- Thoracic
- Kidney
- · Gall Bladder
- Laparoscopy
- · Total Hip Revisions
- Ophthalmic
- Orthopedic
- Upper Limb Arthroscopy
- Neurosurgery
- Spinal
- · Implantable Defibrillation
- Endoscopy

Lower Body Imaging Coverage

- · Spinals
- · Femoral Popliteal Bypass
- · Laser Angioplasty
- Endovascular
- · Orthopedics
- Lower Limb, Non-traction Orthopedics
- Laparoscopy
- · Upper Limb Arthroscopy
- Cystoscopy
- Endourology
- Gynecology
- Abdominal
- Nissen Fundoplication



* Head section can be used as foot extension.

Durable, Back-Lit Pendant Control

- Simple One Touch Operation
- Back-Lit for High Visibility
- Audible Alarm for Kidney Bridge, Back Up Articulation, Top Slide Obstruction
- Anatomically Correct Return to Level
- Top Slide Return to Center Indicator
- Recessed Buttons to Eliminate Accidental Activation
- Exceptionally Durable (including superior steel housing design),
 Water Resistant Pendant Control
- Can be used in conjunction with optional Three Function Foot Control



EZ Slide 3501C Provides Optimal Imaging





Adjustable Head Section with Quick Release Bar for Emergencies



Full Length X-Ray (Bucky) Top Accessory for Image Capture



Secondary Function Switches for Backup to Primary Control



Power Kidney Bridge for Safe and Easy Positioning

Coverage and Top Slide Range!



Floors

Safe and Improved

Positioning

EZ Slide 3501C Positioning Guidelines



Gall Bladder / Thoracic



Vascular / Endovascular



Gastro / Intestinal



GYN / Endourology / Cystoscopy



Kidney / Thoracic



Ophthalmic / ENT



Neurosurgery



Spinal



Lumbar



Shoulder / Arthroscopy



Bariatric Surgery



Lower Extremity / Endovascular / Podiatry

EZ Slide 3501C Surgical Table Specifications

Technical Specifications:

Length w/o head rest 69 inches Length with head rest 83-1/8 inches Width (back/seat plate) 19-3/4 inches

Width with side rails

(back/seat plate) 21-7/8 inches



Adjustments via pendant control:

Height 26 to 44-7/8 inches 660-1140mm

Lateral tilt (left/right) 20° Trendelenburg 25° Reverse Trendelenburg 20°

Power Kidney Bridge 6 inch Lift 150mm Lift

Back up/down 90°/40° Leg up/down 0°/98°

Return to level (anatomically correct return to horizontal position from articulated positions)

Top slide/head 7-5/8 inches 195mm Top slide/foot 13-1/8 inches 335mm

Flex/Reflex 40°/90°

Base braking (lock/unlock)

Adjustments via manual control:

Head Section 60° up/90° down Weight of operating table: 827 lbs. 376kg Max. permissible load: 700 lbs. (315kg) Lift

600 lbs. (270kg) Articulation

Full function, electrohydraulic battery powered surgical tables feature 21 inch (530mm) longitudinal top slide, 700 lbs. (315kg) lift and 600 lbs. (270kg) articulation capacity. Table is equipped with a removable 15 foot (4.5m) power cord for battery charging. Four (4) conductive casters and four point braking system with push button operation, including manual override for safety and stability. Hand held, back-lit pendant control includes steel housing design providing extreme durability. Pendant permits control at any point around table perimeter.



1-800-SKYTRON (759-8766) • email: sales@skytron.us

Local Representative